

### (Company Code 7702)

## JMS CO.,LTD.

Financial Statements for the Fiscal Year Ended March 31, 2023 (From Apr. 1, 2022 to Mar. 31, 2023)

# Summary of consolidated results

May 12, 2023



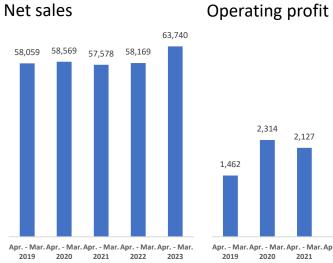
Consolidated					
Increase in Decrease ir		Net sales 63,740 million yen (+5,571 million yen) Operating profit 724 million yen ((255) million yen)			
Sales :	In overseas markets, sales in the	s increased due to recovery from the effect of COVID-19. Transfusion and Dialysis fields expanded significantly, ciation increased yen equivalent value, which boosted			
Profit:	Despite the effect of increased sales, profit decreased due to the soaring raw material prices and electricity costs, as well as increased labor costs in preparation for recovery in demand and increased selling expenses associated with the resumption of sales activities.				
Sales by Busine	ess Segment				
Transfusion:	Overseas demand for Apheresis	kits and Blood bags recovered, which drove sales growth.			
Dialysis:	In addition to AV Fistula Needles, a product that is a major product overseas, sales of Hemodialysis Machines also increased.				
Sales change by Region					
North America:	Apheresis kits and AV Fistula Nee net sales.	edles increased. Increased yen equivalent value boosted			
Asia:	Sales of Blood bags increased, as to the Acute Blood Purification b	well as sales of AV Fistula Needles and products related usiness in China.			

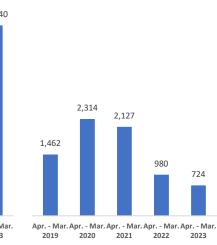
Annual dividend: JPY 17 per share (incl. interim dividend JYP 8.5 per share)

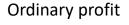


(unit: JPY million)

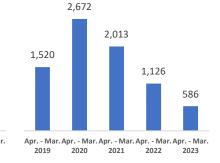
	Apr Mar. 2022	Apr Mar. 2023	Year– over – Year	
	Results	Results	Diff.	%
Net sales	58,169	63,740	5,571	9.6%
Operating profit	980	724	(255)	(26.1)%
Ordinary profit	1,126	586	(539)	(47.9)%
Profit attributable to owners of parent	826	281	(545)	(66.0)%







Profit attributable to owners of parent





## Summary by segment (geographical area)



(unit: JPY million)

- [Japan] Sales increased due to strong sales of Closed Drug Mixing/Infusion System and increased sales related to Acute Blood Purification business including for China market. Profits decreased due to the impact of soaring prices of raw material and electricity costs, as well as increase in the yen equivalent value of foreign currency-denominated purchase transactions due to yen depreciation and the selling expenses.
- [Singapore] Sales of Apheresis kits for North America, Blood bags for Asia, and AV Fistula Needles for affiliates resulted in increased sales. Profits recovered as the effect of increased sales absorbed the effects of soaring raw material prices and increased labor costs in preparation for recovery in demand.

		Apr Mar.	Apr Mar.	Year– over – Year	
		2022	2023	Diff.	%
Japan	Sales	42,696	44,573	1,877	4.4%
	Ordinary profit	1,083	378	(705)	(65.1)%
Singapore <sup>*</sup>	Sales	17,752	22,558	4,806	27.1%
	Ordinary profit	(75)	159	234	_
China	Sales	3,386	4,088	701	20.7%
	Ordinary profit	35	79	43	122.6%
Philippines	Sales	3,157	3,716	558	17.7%
	Ordinary profit	251	85	(166)	(66.1)%
Germany	Sales	3,432	3,749	317	9.2%
	Ordinary profit	131	178	47	35.9%
Others <sup>*</sup>	Sales	4,059	5,376	1,317	32.5%
	Ordinary profit	(6)	141	147	_

XSingapore : This segment includes Indonesian subsidiary.

\* Others : This segment includes business activity of subsidiaries in Japan, United States, South Korea and Thailand.



### (unit: JPY million)

### **Infusion & Nutrition**



Net sales

5,286

**Cardiovascular** 

Net sales

5,783

Apr. - Mar. 2022 Apr. - Mar. 2023

Apr. - Mar. 2022 Apr. - Mar. 2023

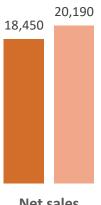
increased in Japan and China.

Sales related to Acute Blood Purification business

Strong sales of Closed Drug Mixing/Infusion System and increased sales of blood transfusion sets to Asia.



Dialysis



Apr. - Mar. 2022 Apr. - Mar. 2023

Increased sales of AV Fistula Needles in North America and China, as well as Hemodialysis Machines in Japan and China, and Dialysis Therapy Chairs in Europe.



Net sales

### **Transfusion**

- Apr. Mar. 2022 Apr. Mar. 2023

Due to recovery in demand overseas, Apheresis kits in North America and Blood bags increased mainly in Asia.





9,722

12.025

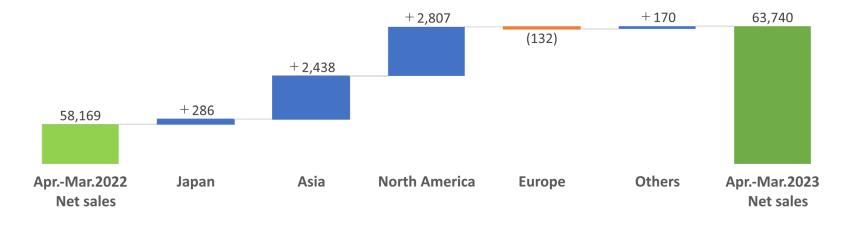
## Sales change by Region (Customer's Location)



In Japan, sales increased due to growth from the third quarter as a result of recovery in demand. In Asia, sales increased for Blood Bags, AV Fistula Needles, and Acute Blood Purification Systems. In North America, growth was driven by AV Fistula Needles and Apheresis kits.

(unit: JPY million)

	Apr Mar.	Apr Mar.	Year– over – Year		Sales
	2022	2023	Diff.	%	composition
Japan	38,240	38,526	286	0.7%	60.4%
Asia	8,430	10,869	2,438	28.9%	17.1%
North America	4,486	7,293	2,807	62.6%	11.4%
Europe	5,827	5,695	(132)	(2.3)%	8.9%
Others	1,184	1,355	170	14.4%	2.1%



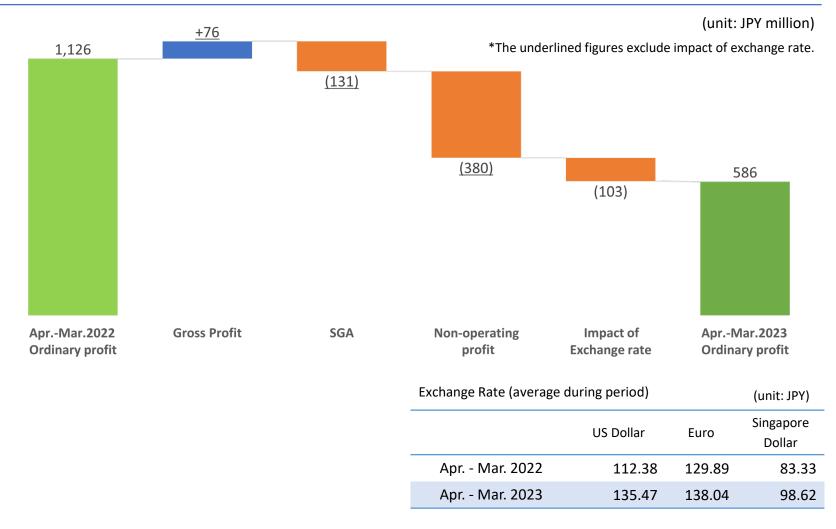
## **Ordinary profit : Compared with the previous year**



Despite the effect of increased sales, gross profit was slightly higher due to the soaring prices of raw materials and electricity costs, as well as increased labor costs in preparation for recovery in demand.

Selling expenses associated with the resumption of sales activities increased.

Non-operating profits decreased due to a reduction in subsidy income and recording of equity in losses of affiliates.





(unit: JPY million)

- Sales : Demand is recovering both in Japan and overseas. We expect to continue to increase sales by steadily capturing demand.
- Profit : Although we expect to continue to be affected by soaring prices of raw materials and electricity costs, profits are expected to recover due to the effect of increased sales, further cost reductions, and a review of sales prices and other transaction terms.

	FYE Mar. 2022 Result	FYE Mar. 2023 Result	FYE Mar. 2024 Forecast	Year-over-Year %
Net sales	58,169	63,740	67,000	5.1%
Operating profit	980	724	1,000	37.9%
Ordinary profit	1,126	586	1,100	87.5%
Profit attributable to owners of parent	826	281	800	184.7%

\* Exchange rate for the forecast: 1USD=130yen, 1EUR=140yen, 1SGD=98yen.



## March 2023 Recognized as "Certified Health & Productivity Management Outstanding Organization".

We have been continuously working on promoting health management to create an environment where employees and their families can live lively and comfortable lives. The certification was granted following the year 2022.



## April 2023 Relief Activities in Turkey and Syria Earthquake

Together with our partners, we donated for Turkey, Infusion Sets and needles for the administration of antibiotics.



## The Bridge to Good Health Care

The assessment figures described on this report are based on available information at this moment, including uncertain data. Actual results may be different from the figures.